

RESULTS Presentation 3Q2017

November 9th, 2017





DISCLAIMER

This presentation provides general information about Sociedad Matriz SAAM S.A. ("SMSAAM") and related companies. It consists of summarized information and does not purport to be complete. It is not intended to be relied upon as advice to potential investors. No representation or warranties, express or implied, are made as to, and no reliance should be placed on, the accuracy, fairness or completeness of the information presented or contained herein. Neither SMSAAM nor any of its related companies, advisers or representatives, accepts any responsibility whatsoever for any loss or damage arising from any information presented or contained in this presentation nor do they make any undertaking to update any such information subsequent to the date hereof. Each investor must conduct and rely on its own evaluation when making an investment decision; this presentation does not constitute legal tax or investment advice. This presentation does not constitute an offer or invitation or solicitation of an offer, to subscribe or purchase any shares or securities. Neither this presentation nor anything contained herein shall constitute the basis of any agreement, contract or commitment whatsoever.



- 1. Highlights 3Q2017
- 2. Industry Overview
- 3. Results 3Q2017
- 4. Outlook 2017





- 1. Highlights 3Q2017
- 2. Industry Overview
- **3.** Results 3Q2017
- **4.** Outlook 2017



1. HIGHLIGHTS 3Q2017

Corporate:

- First Sustainability Report released (2nd year on DJSI Chile)
- Progress in managing safety-related risks (see annex one page 23)
- Board changes (new chairman and new director)
- New corporate offices
- Greater financial discipline and management of cash flows from subsidiaries and associates (US\$53 million in dividends received in 2017 YTD)

Port Terminals:

- Expansion work completed at STI
- TPG new contracts awarded full operating since September
- Commercial challenges at Chilean port terminals
- (-8,6% tons transferred sep-2017 YTD v/s sept-2016 YTD)



1. HIGHLIGHTS 3Q2017

Towage Services:

- Two new Pemex contracts in Mexico (6 in 3Q2017 vs 4 in 2Q2017)
- New contracts took effect at private terminals in Chile and Panama
- New tug began operating in Brazil

Logistics:

- New warehousing and transportation contracts awarded for retail and food and beverage industries
- Aerosan: Increased activity in airlines services (Chile and Colombia)





- 1. Highlights 3Q2017
- 2. Industry Overview
- **3.** Results 3Q2017
- **4.** Outlook 2017



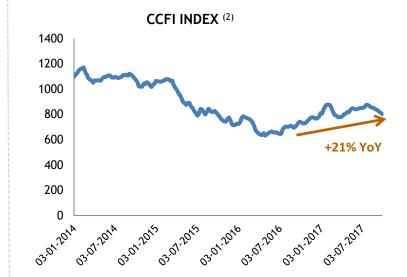
2. INDUSTRY OVERVIEW

Shipping companies posted improved results for first half of 2017

Operating Results (MUS\$)⁽¹⁾

800 ◆ 1H-2016 1H-2017 600 400 +200 0 -200 -400 -600 Vang Ming 0,00 Evergreen estloyd Maerst 214 Van Hai Watson 001 Inudera Lines Line MOLUNDA 114

 Moderate growth in container shipping rates over 2016



(1)Cosco Shipping Holdings; Maersk Line; Evergreen Marine Corp; Matson (Ocean Transportation); NYK (Liner Shipping); OOIL Container transport and Logistics; Samudera Shipping Line; Regional Container Lines; K Line (Containerships); Yang MingMOL (Containerships); Hyundai Merchant Marine

(2) China Containerized Freight Index,

Source: Shanghai Shipping Exchange (SSE)



- Highlights 3Q2017
 Industry Overview
 Results 3Q2017
- **4.** Outlook 2017



∠ Saa 3. RESULTS 2017

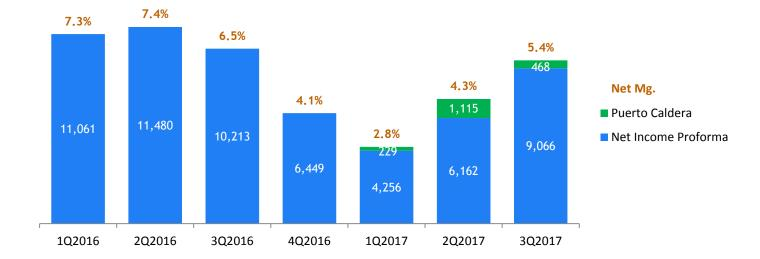
Financial Summary Th US\$ (1)	3Q2017	3Q2016	Δ	Δ%	YTD 2017	YTD 2016	Δ	Δ%
Revenues Proforma (2)	175,199	156,648	18,550	11.8%	502,854	462,769	40,085	8.7%
EBITDA Proforma(2)	47,996	42,431	5,565	13.1%	135,134	130,513	4,620	3.5%
EBITDA Mg	27.4%	27.1%		31 bsp	26.8%	28.2%		-133 bsp
Net Income Proforma	9,534	10,213	-679	-6.6%	21,296	32,755	-11,458	-35.0%
Profit Tramarsa	0	4,801			4,868	11,412	-6,544	-57.3%
Extraordinary effects (3)	0	0			26,977			
Net Income IFRS	9,534	15,014	-5,480	-36.5%	53,141	44,167	8,974	20.3%

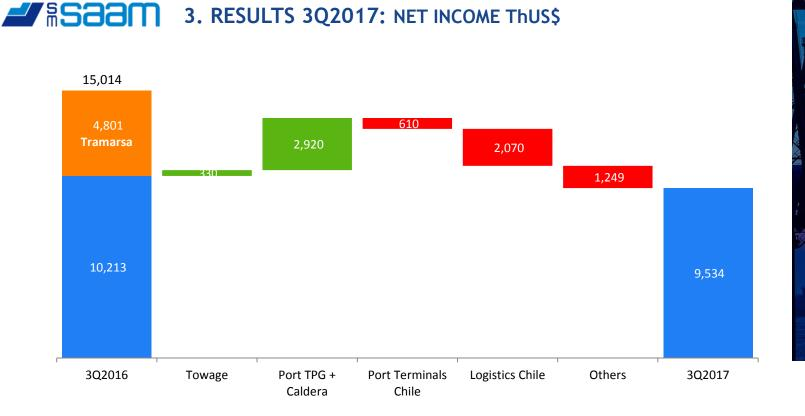
(1) Consolidated information at 100% and associates at equity method value

(2) Revenue and EBITDA do not include results of Tramarsa in 2017 and 2016

(3) Gain on sale of minority interest in Tramarsa and closure costs for discontinued operations in Logistics

3. RESULTS: TRENDS IN NET INCOME THUS\$ (1)





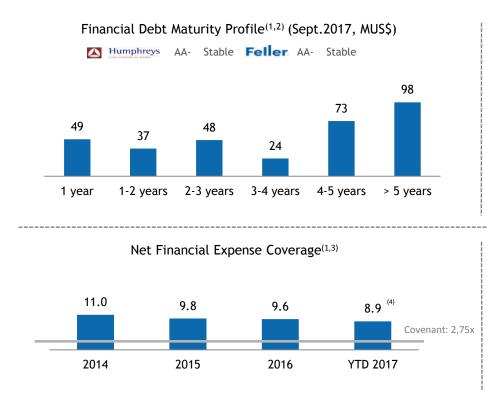
- » Stable earnings in towage division
- » Addition of Puerto Caldera and improved earnings from

Guayaquil Port

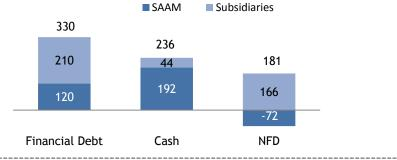
- » Tighter competition at Chilean port terminals
- Reduced earnings from warehousing and transport and extraordinary
 - effects in 2016 at Logística Chile

1.21

3.INDEBTEDNESS: SOUND FINANCIAL POSITION



Net Financial Debt (1)(2)(Sept.2017, MUS\$)





1. Considers figures from SM SAAM consolidated

2. Includes bank loans and capital leases. Does not include payments for concessions or derivatives

3. EBITDA / net financial expenses. Annual calculations do not include finance income that was no longer received starting in 2016

4. LTM: last twelve months





TOWAGE

- Leader in towage services in the Americas
- Operations in 10 countries
- Fleet of 160 tugs

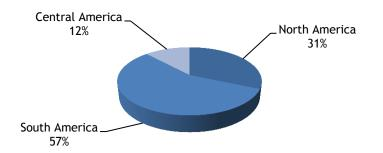
Saam 3. TOWAGE: STABLE RESULTS

Th US\$ (1)	3Q2017	3Q2016	Δ	Δ%	YTD 2017	YTD 2016	Δ	Δ%
Revenues (2)	66,085	64,915	1,169	1.8%	187,780	192,287	-4,507	-2.3%
EBITDA (2)	23,327	24,523	-1,196	-4.9%	64,052	73,459	-9,407	-12.8%
EBITDA Mg	35.2%	37.7%		-250 bps	34.1%	38.2%		-410 bps

Explanation 3Q2016 / 3Q2017

- » Increased activity in Canada and Ecuador
- » Fewer special maneuvers in Mexico (Pemex), Uruguay and Chile
- » Increased subcontracting and maintenance costs, but decreasing compared to 2Q2017

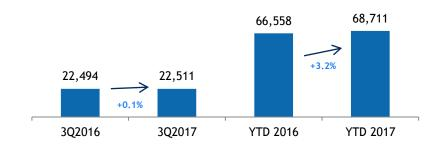
Revenue Distribution 3Q2017 (1)(2)



(1) Consolidated information at 100% and associates at equity method value

(2) Does not include results of Tramarsa in 2017 and 2016

Maneuvers ⁽¹⁾⁽²⁾



(1) Consolidated information at 100% and associates at equity method value

(2) Does not include maneuvers in Peru and special services





PORT TERMINALS

- 11 port terminals in six countries in the Americas
- Fourth largest port operator in South America
- Entered Central American market in 2017

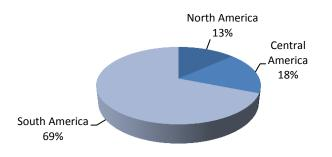
Solution 3. PORT TERMINALS: EARNINGS GROWTH AT INTERNATIONAL PORTS

Th US\$ (1)	3Q2017	3Q2016	Δ	Δ%	YTD 2017	YTD 2016	Δ	Δ%
Revenues (2)	84,978	60,050	24,927	41.5%	235,820	173,033	62,786	36.3%
EBITDA (2)	23,611	15,009	8,601	57.3%	66,075	48,185	17,889	37.1%
EBITDA Mg	27.8%	24.5%		+330 bsp	28.0%	27.8%		+20 bsp

(1) Consolidated information at 100% and associates at equity method value

(2) Does not include results of Tramarsa in 2017 and 2016

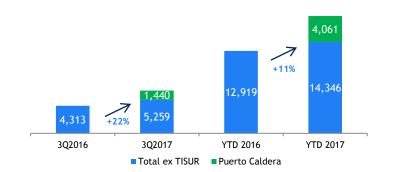
Revenue Distribution 3Q2017 (1)(2)



Explanation 3Q2016 / 3Q2017

- » Earnings growth at Terminal Portuario Guayaquil (TPG) +3.4 times rise in tons transferred
- » Addition of Puerto Caldera since February 2017

Tons (thousands) (1)(2)







LOGISTICS

- Supply chain services (storage and transport)
- Services for airlines at main airports in Chile,
 Colombia and Ecuador

See 3. LOGISTICS: COST STRUCTURE ADJUSTMENT AND SELLING ASSETS NO LONGER USED

Th US\$ (1)	3Q2017	3Q2016	Δ	Δ%	YTD 2017	YTD 2016	Δ	Δ%
Revenues (2)	24,136	31,682	-7,546	-23.8%	79,255	97,446	-18,191	-18.6%
EBITDA (2)	1,058	2,898	-1,840	-63.5%	5,007	8,868	-3,861	-43.5%
EBITDA Mg	4.3%	9.1%		-480 bsp	6.3%	9.1%		-280 bsp

(1) Consolidated information at 100% and associates at equity method value

(2) Does not include results of Tramarsa in 2017 and 2016

Explanation 3Q2016 / 3Q2017

- » Drop in sales at Logística Chile due to closure of maritime agency and container depots and repair operations
- Reduced earnings from Logística Chile because of change in service mix for warehousing and transport services
- Improved results in Aerosan (Chile and Colombia)









- 1. Highlights 3Q2017
- **2.** Industry Overview
- **3.** Results 3Q2017
- 4. Outlook 2017



4. OUTLOOK 2017

- 1. Towage Services:
- Special attention to reconfiguration of oil & gas industry
- Tighter competition in Brazil
- Increase activity in private terminal operations in Chile due to new contracts
- 2. Port Terminals:
- Special attention to alliances and reorganizations of shipping lines
- Provisional approval to operate with higher swells at ATI (expected reduce close)
- TPG new contracts awarded full operating since September

3. Logistics:

- New warehousing and transport contracts awarded at Logística Chile
- Earnings trending upwards for airport services (Aerosan)
- Sale or leasing out asset no longer use
- 4. End of cycle of major organic investments
- 5. Stable earnings , benefiting from portfolio diversification

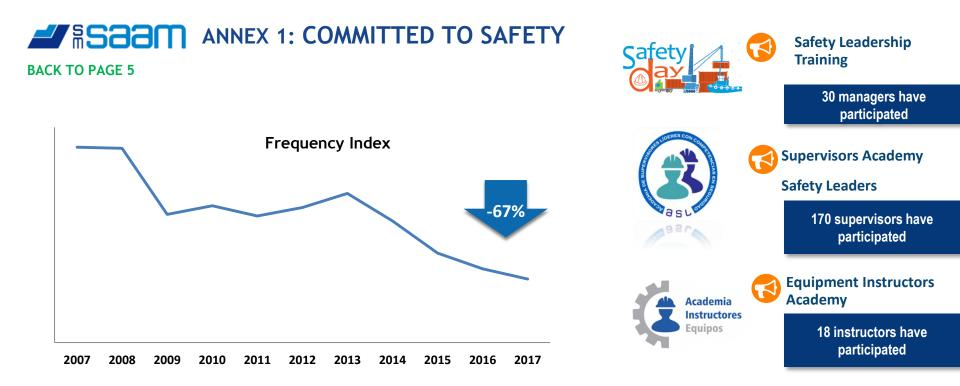






www.saam.com

ir@saam.cl





Safety Certificate in Preventative Management and Logistics

> 23 instructors have participated