



SMSAAM Corporate Presentation



This presentation provides general information about Sociedad Matriz SAAM S.A. ("SM SAAM") and related companies. It is summarized information and does not claim, in any way, to be complete. It is not intended to be considered as an advice to potential investors.

No representations or warranties, implicit or explicit, are made with respect to the accuracy, impartiality or integrity of the information presented or contained in this presentation. Neither SM SAAM nor any of its related companies, advisors or representatives, assumes any responsibility whatsoever for any loss or damage that may arise from any information presented or contained in this presentation and it will not be mandatory for them to update it after the date in which it is issued.

Each investor must perform and trust its own evaluation at the time of making an investment decision, as this presentation does not constitute, in any way whatsoever, a legal, tax or investment advice.

This presentation does not constitute an offer or invitation or request of an offer, to subscribe or purchase shares. Neither this presentation nor anything contained in it shall constitute the basis of any eventual contract or commitment whatsoever.





Leader in Latin America

The Company provides comprehensive cargo transfer services for clients in the export and import business, and to shipping and airline companies present in the most important Latin American markets



^{(1) 11} tugboats under construction, included SST.



Milestones achieved in 2014

- Strengthening of our competitive positions in America :
 - Two new markets: Canada and Panama, where we are leaders
 - 2nd Tugboat operator in Brazil
 - Replacements in top management teams aimed at structural strengthening
- Reversal of the effects caused by the port strike that affected Chilean ports in January 2014
- Commencement of the development of *Contract Logistics*
- Progress in Investment Plan to maintain the standards required by our clients and the market
- Beginning of BICE, Penta and Credicorp coverage with recommendation to PURCHASE





Recent Events

Tugboats :

- Beginning of SAAM & SMIT joint tugboat service operation in four American countries.
 - Under the new name of SAAM SMIT Towage, the new company operates a fleet of 111 tugboats in over 30 terminals in Brazil, Panama, Mexico and Canada
- In Mexico, progress was made in contract renewals
- Renewal of contracts in Honduras and Brazil

Port Terminals :

- New services in Guayaquil (TPG) and Iquique (ITI) for 62,000 box/year
- Replacement of General Managers in SVTI, ATI, ITI, STI and TMAZ
- Restructuring of the business segment, creation of Projects and Operational Efficiency Areas.
- ATI Concession extension approved for a further 10 years.
- Request for extension of FIT concession was sent to Port Everglades authorities.
- Progress made in investment plan in Iquique (ITI), Antofagasta (ATI), San Vicente (SVTI), San Antonio (STI)

Logistics :

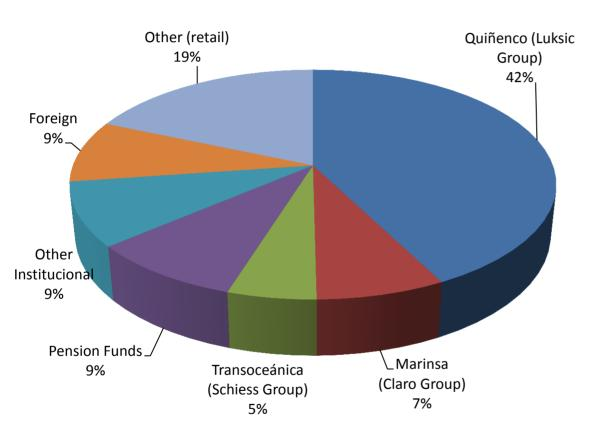
- Logistics Division Manager was replaced, as well as Logistica Chile Manager.
- Development of *Contract Logistics* business commenced in Chile
- Development of Intermodal Terminals in Arica and Iquique
- Uruguay: Celulosa Montes del Plata plant began operations





SM SAAM Shareholders as of December 31, 2014

Total: 3,517 shareholders



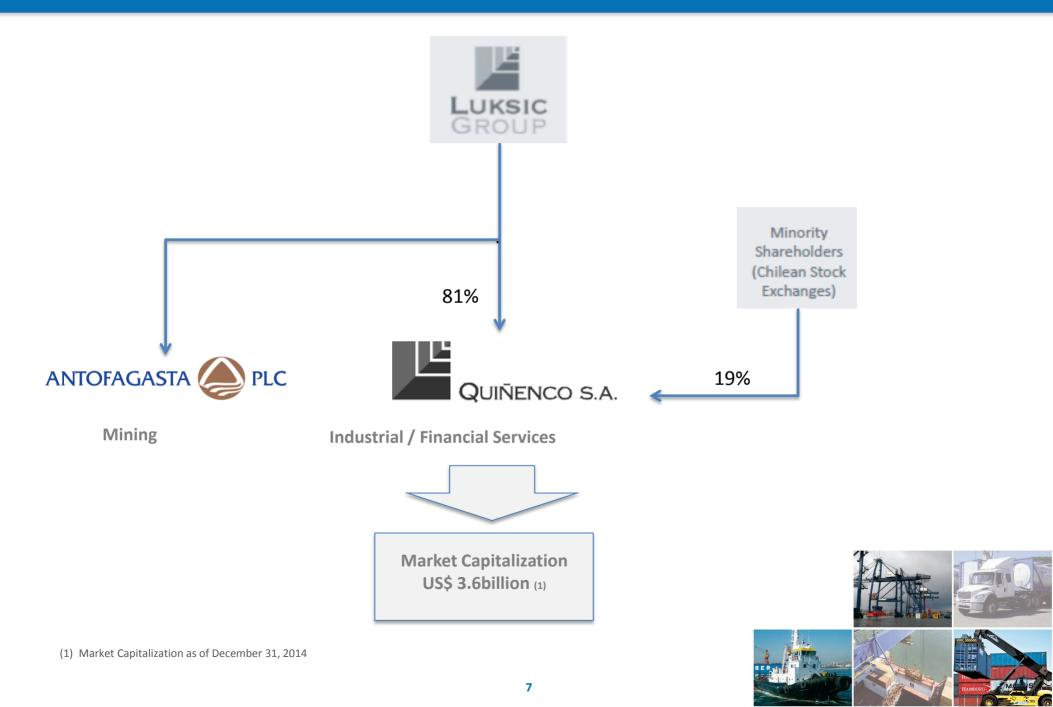
Market Cap*	MUS\$776
Free Float	45.1%
Total Shares (**)	9,736,791,983
Dividend yield 2013	2.8%
Dividend yield 2014	4.4%
11 Directors	
Directors' Committee	

(1) Considers share price at \$51 and US\$ at \$640 as of 03/16/2015,
(2) Quoted on the Santiago Stock Exchange, the Chile Electronic Stock Exchange, and in the Valparaiso Stock Exchange



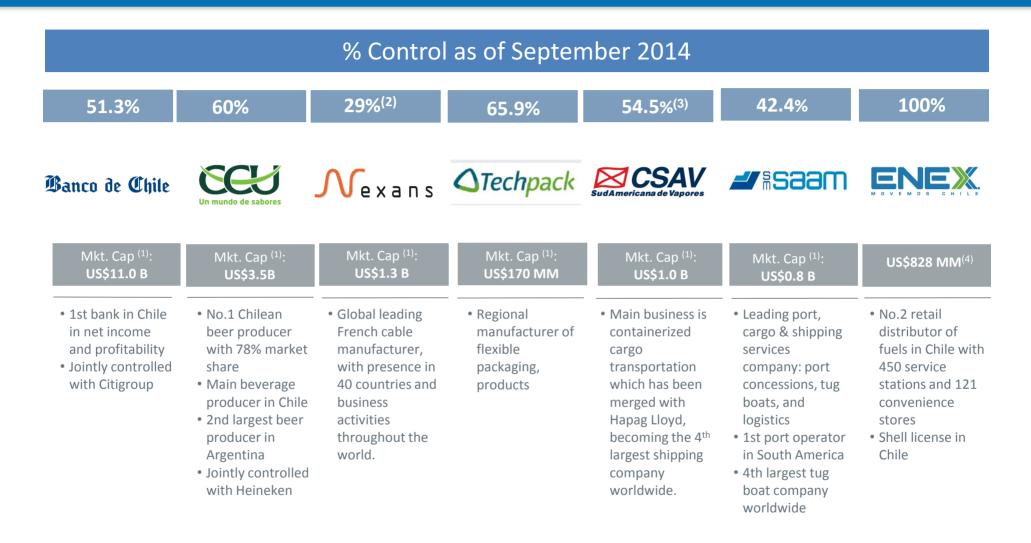


Luksic Group





Quiñenco: Main Operating Companies



(1) Market Capitalization as of December, 2014

(2) Corresponds to Invexans' stake in Nexans. Quiñenco's current stake in Invexans is 80,4% as of Sept 2014.

(3) Book Value as of September2014





Our Businesses





Port Terminals

Foreign





Terminal Maritimo Mazatlan, Mexico



Puerto Buenavista S.A. Colombia



Terminal Portuario de Guayaquil, Ecuador

Chile



Terminal Puerto Arica S.A.



Iquique Terminal Internacional S.A.



Antofagasta Terminal Internacional S.A.



San Antonio Terminal Internacional S.A.



San Vicente Terminal Internacional S.A.



inal Portuaria Corral S.A.



TM



Port Terminal Highlights

- Major port operator in South America
- 10 Port Terminals in 5 countries of America
- US\$ 234 million revenues 2014
- 30.6 million tons transferred in 2014





Country Term		Share	Tons	TEUs	Dock	Dock	Area	End of	Extension
	Terminal	Holding	Length Draft 2014 2014 (m) (m)	Draft (m)	(ha)	Concession	Option		
Chile	STI	50%	12,010,302	1,084,253	800	13.5	30.5	2024	Extended +5 years
Chile	SVTI	50%	5,776,823	475,164	600	12.2	40.9	2029	Extended
Chile	TPA	15%	3,067,407	220,647	920	12.4	24.9	2034	Extended
Chile	ATI	35%	2,434,594	87,364	588	11.6	15.7	2033	Extended
Ecuador	TPG	100%	2,528,509	326,259	360	12.0	12.0	2046	Extended
Chile	ITI	85%	2,136,111	233,217	624	11.4	13.5	2030	Extended
Estados Unidos	FIT LLC	70%	1,108,959	164,546	1,370	13.4	16.6	2015	+ 5 years + 5 years
Mexico	TMAZ	100%	734,320	34,187	1,300	10.9	15.2	2032	+12 years
Chile	Corral	50%	553,565	-	146	12.2	7.4	Private	n/a
Colombia	PBV	33%	251,578	-	211	7.0	6.0	Private	n/a
Total			30,602,167	2,625,637	6,919		183		

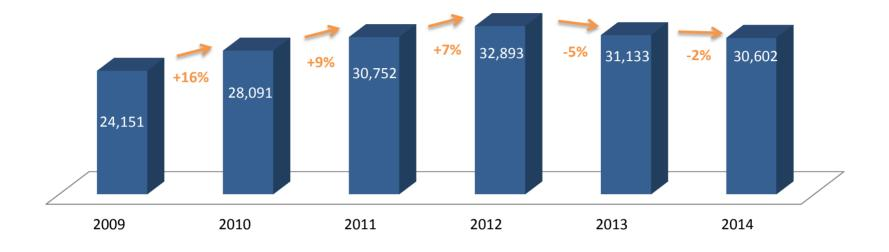
(1) Based on consolidated revenue and affiliates proportional to ownership.

(2) Tons Tranfered in 2013 considers Panul Ports (sold in 2013).

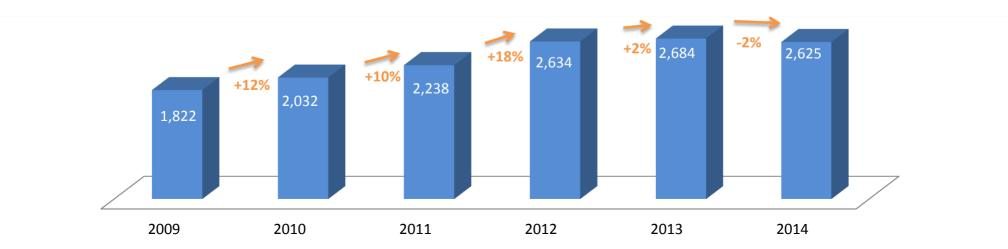


SAAM Ports

Annual tons Transferred (in thousands)



Annual TEUs Transferred (in thousands)





Tugboats



Highlights

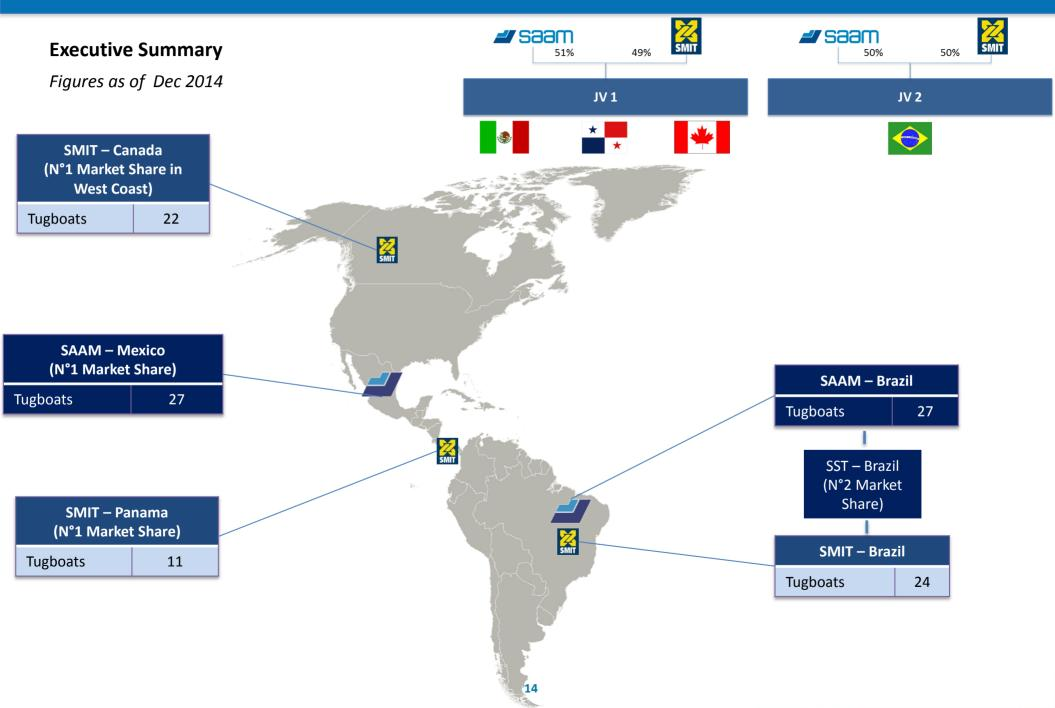
- US\$ 284 million revenues 2014
- Fourth Operator at World Level
- Leaders in Latin America
- Operations in 11 Countries
- 191 Tugboats (*)
- 66% of Azimuth tugboats
- Presence in over 70 Ports

(*) includes 11 tugboats under construction and tugboats from joint venture with SMIT Boskalis





SAAM SMIT TOWAGE synergies estimated at US\$10 million per year





Logistics services



- Provides different services across the chain, mainly as a "door-to-port" operator
- US\$257million revenues 2014*

Services to Vessels / Aircrafts	*	*			
Agency Services					
Services to Aircrafts & Passengers					
Ports Stevedoring ⁽¹⁾		- - -	-//	_	
Container Depots					
Contract Logistics					
Warehousing, Storage & Refrigeration		_			
(Un)Load Cargo into Containers					
Bulk & Break Bulk		_			
Ground Transportation & Distribution					
Special Services					
Containers / Modules Sale / Lease					
Oil Discharge & Tubes (Dis)connection					
Liquid Storage		_			
Timber Industry					





(1) Stevedoring in multi-operator ports, different from Ports Terminals



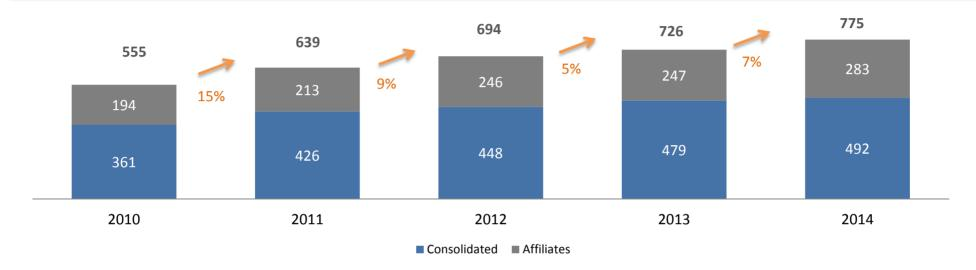
Financial Highlights

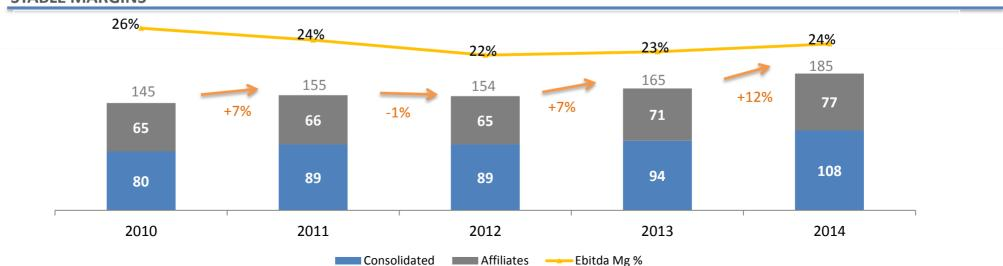




Successful and Diversified Business Model

SUSTAINED REVENUE GROWTH





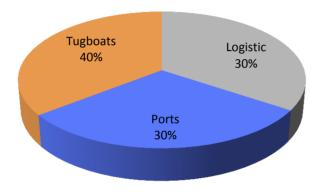
STABLE MARGINS

Note: Based on consolidated revenue and EBITDA and affiliates proportional to ownership. Note: Years 2010 & 2011 consider results of SAAM. From 2012 considers SMSAAM results



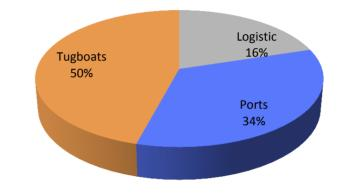
Successful and Diversified Business Model

DISTRIBUTION OF REVENUES 2014



Note: Based on consolidated EBITDA and affiliates proportional to ownership.

EBITDA DISTRIBUTION 2014



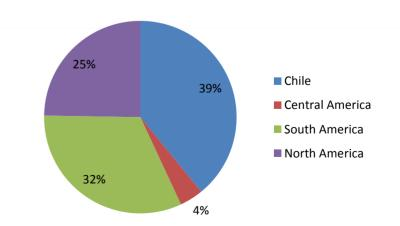
Note: Based on consolidated EBITDA and affiliates proportional to ownership.

ATRACTIVE RETURNS



SMSAAM Profit Note: Years 2010 & 2011 consider results of SAAM. From 2012 considers SMSAAM results.

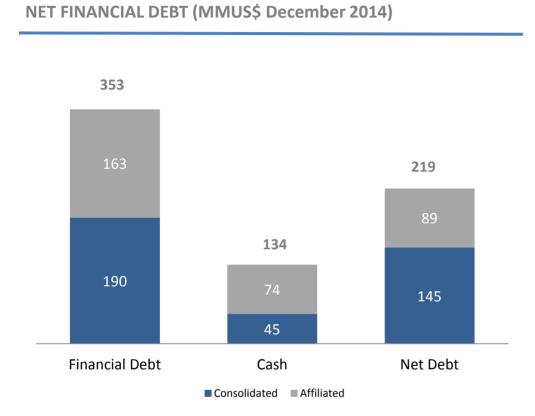
BROAD GEOGRAPHIC DIVERSIFICATION (EBITDA)*



Note: Based on consolidated EBITDA and affiliates proportional to ownership. Note : South America does not consider Chile.



Leverage Capacity



Consolidated Basis	2014	2013
Net Financial Debt / EBITDA	1.35x	1.51x
Net Financial Debt / Equity	0.21x	0.21x

Consolidated Basis	2014	2013
Leverage	0.55x	0.55x
Financial Leverage	0.27x	0.28x
Current liquidity	6.36x	5.64x
Return on Equity	8.7%	11%





CAPEX 2015

Segments	2015 Projected Investments (consolidated + PV) (Proportional Value)	Major Investments
Port Terminals	ThUS 44,419	 Extension and reconstruction - San Vicente International Terminal (27F). Dock extension and purchase of equipment - San Antonio International Terminal. Purchase of equipment Iquique International Terminal. Dock extension in Guayaquil Port Terminal
Tugboats	ThUS\$ 34,415	Tugboat renovation planTugboat maintenance plan
Logistics	ThUS\$ 10,329	 Renovation and purchase of port equipment (cranes) Fitting out of warehouses and cargo terminals
Corporate	ThsUS\$ 4,200	System and Share Services Center Projects
Total Investment	ThUS\$ 93,363	





Contact

Paula Raventos Head of Investor Relations Sociedad Matriz SAAM S.A. Hendaya 60, 8th Floor, Santiago, Chile (56-2) 2731-8240

praventos@saamsa.com

www.smsaam.com







SMSAAM Corporate Presentation